

Search.gov is a product of GSA's Federal Acquisition Service (FAS) Technology Transformation Services.

search.gov 2021 YEAR IN REVIEW





Introduction

This report outlines what people were looking for on government websites via Search.gov during 2021. The report includes both new and repeated searches.

Search.gov is a search engine service provided by the General Services Administration's Technology Transformation Services. About one-third of federal domains use our service. Search.gov provides a standard search experience across federal government websites that allows people to find what they need quickly. Search.gov's data provides insights into what people need, how agencies can help them navigate their government, and how their various experiences intersect across government.

Reading the public's searches in their own words allows us to understand how challenging it can be to navigate the government, especially when someone only knows a little about what they need.

In 2021, the impact of COVID-19 remained. We continued to see more searches about benefits, loans, unemployment, jobs, and health compared to 2019.

We also saw many of the same top search topics from 2019 and 2020, including benefits, forms, outer space (NASA), and logging into government systems.



286.5 Million searches

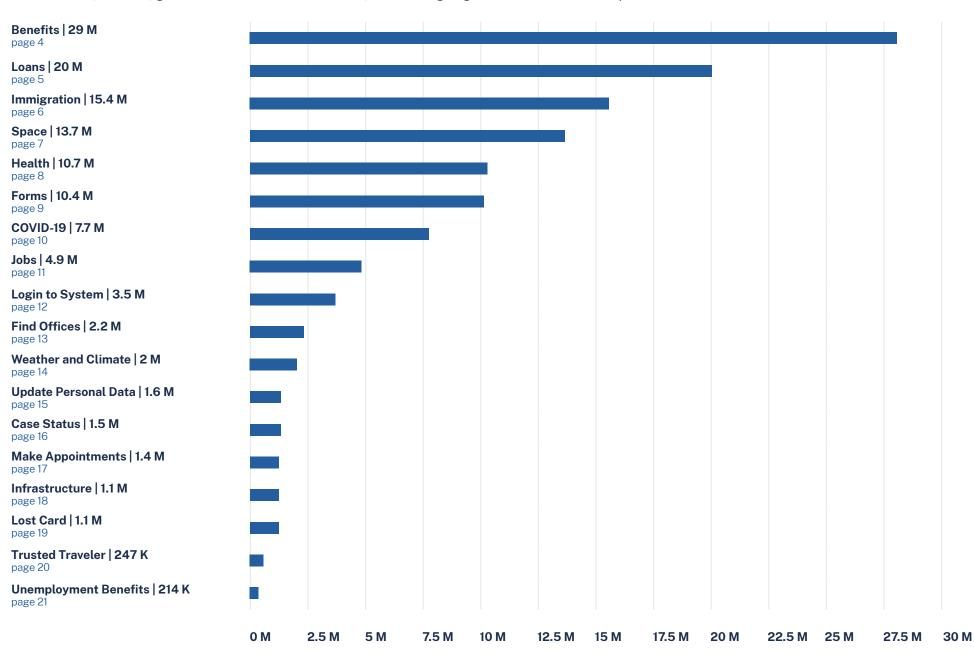
2,100+ Participating .gov websites

18 Top topics

365 Days of connecting people with what they need

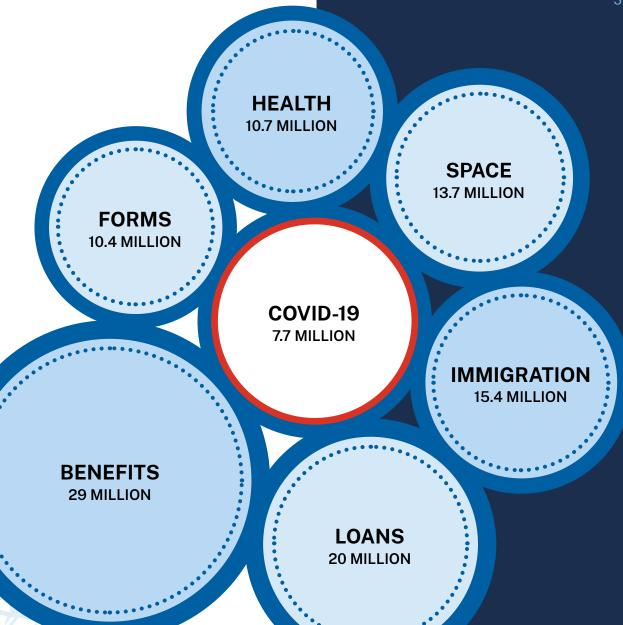
Topics by the Numbers

This graph highlights 2021's most notable search topics. We saw continued COVID-19 related needs, along with perennial topics reflecting ongoing common needs: health, weather, government benefits and services, and our ongoing fascination with outer space.



The Impact of COVID-19

COVID-19 continued to affect everyone in 2021. This diagram highlights the relationships between COVID-19 and its impacts on health-and economy-related search terms this year. The balance between needs has shifted, but the increase we saw last year in topics like benefits remains the same.



Benefits

29 million searches

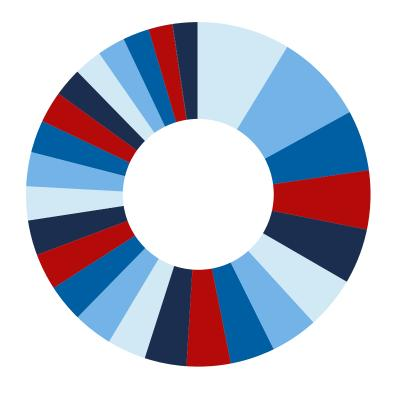
The public uses government programs to help pay for food, housing, health care, and other basic living expenses. Most of these benefits are part of the social safety net, like Social Security, Medicare, Medicaid, food assistance, and unemployment benefits. Searches also include health care and other insurances.

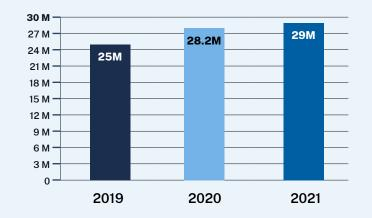
Benefits searches increased between 2020 and 2021, from 28.2 million to 29 million. Almost all benefits-related search.gov data is reflective of SSA.gov. Some relevant agencies use other search solutions, so a full picture is not available. **See page 21** for specific information on unemployment benefits.

Top 5 sites

- 1. SSA.gov 87%
- 2. VA.gov 1.5%
- 3. StudentAid.gov 1%
- 4. Medicaid.gov 1%
- 5. FDA.gov 0.5%

Search Term	Count
SSA	176,840
medicare	165,780
ss5	115,035
benefits	108,970
social security	105,172
ss-5	98,571
FMLA	89,294
report a death	85,295
spousal benefits	83,627
death benefits	77,004
medicare enrollment	75,382
extra help	74,544
unemployment	71,556
medicaid	69,411
retirement	66,844
death	65,534
spousal benefits while living	64,245
survivor benefits for widow	59,639
disability application	58,751
appeal	54,986
award letter 2021	54,640
my social security account	52,441
fax number	49,917
survivor benefits	46,019
award letter	45,546





Loans

20 million searches

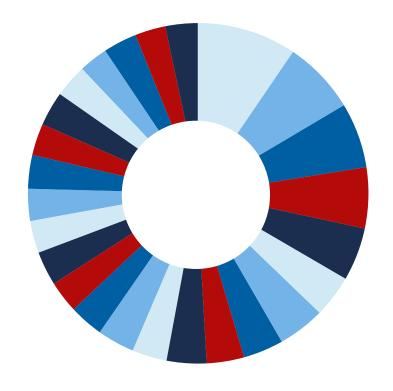
People turn to the government for help. Loan assistance is just one example. Almost all of the search traffic for "loans" was about student loans, via StudentAid.gov.

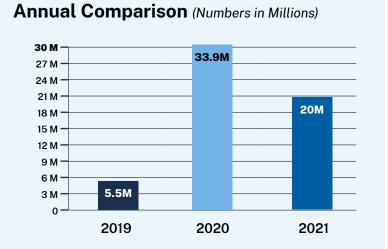
Other searches involved mortgages/ home loans, small business loans, and construction loans. Searches related to loans in 2021 were about 60% of 2020 levels but still nearly four times more than 2019 levels.

Top 5 sites

- 1. StudentAid.gov 94%
- 2. FSAPartners.ED.gov 1.5%
- 3. VA.gov 1%
- 4. ConsumerFinance.gov 1%
- 5. HUD.gov 0.6%

SAR 478,863 exit counseling 350,205 SAR report 322,755 loans 289,244 student aid report 256,898 entrance counseling 213,145 exit 212,417 fafsa 199,037 grants 187,921 subsidized 179,933 counseling 175,415 master promissory note 168,581 pell 162,413 unsubsidized 161,570 perkins 161,000 entrance 160,796 graduate 160,404 FSA 158,629 servicer 157,562 direct 156,512 undergraduate 155,543 SSA 154,112 interest 153,577 plus 152,236	Search Term	Count
SAR report 322,755 loans 289,244 student aid report 256,898 entrance counseling 213,145 exit 212,417 fafsa 199,037 grants 187,921 subsidized 179,933 counseling 175,415 master promissory note 168,581 pell 162,413 unsubsidized 161,570 perkins 161,000 entrance 160,796 graduate 160,404 FSA 158,629 servicer 157,562 direct 156,512 undergraduate 155,543 SSA 154,112 interest 153,577 plus 152,894	SAR	478,863
loans 289,244 student aid report 256,898 entrance counseling 213,145 exit 212,417 fafsa 199,037 grants 187,921 subsidized 179,933 counseling 175,415 master promissory note 168,581 pell 162,413 unsubsidized 161,570 perkins 161,000 entrance 160,796 graduate 160,404 FSA 158,629 servicer 157,562 direct 156,512 undergraduate 155,543 SSA 154,112 interest 153,577 plus 152,894	exit counseling	350,205
student aid report 256,898 entrance counseling 213,145 exit 212,417 fafsa 199,037 grants 187,921 subsidized 179,933 counseling 175,415 master promissory note 168,581 pell 162,413 unsubsidized 161,570 perkins 161,000 entrance 160,796 graduate 160,404 FSA 158,629 servicer 157,562 direct 156,512 undergraduate 155,543 SSA 154,112 interest 153,577 plus 152,894	SAR report	322,755
entrance counseling 213,145 exit 212,417 fafsa 199,037 grants 187,921 subsidized 179,933 counseling 175,415 master promissory note 168,581 pell 162,413 unsubsidized 161,570 perkins 161,000 entrance 160,796 graduate 160,404 FSA 158,629 servicer 157,562 direct 156,512 undergraduate 155,543 SSA 154,112 interest 153,577 plus 152,894	loans	289,244
exit 212,417 fafsa 199,037 grants 187,921 subsidized 179,933 counseling 175,415 master promissory note 168,581 pell 162,413 unsubsidized 161,570 perkins 161,000 entrance 160,796 graduate 160,404 FSA 158,629 servicer 157,562 direct 156,512 undergraduate 155,543 SSA 154,112 interest 153,577 plus 152,894	student aid report	256,898
fafsa 199,037 grants 187,921 subsidized 179,933 counseling 175,415 master promissory note 168,581 pell 162,413 unsubsidized 161,570 perkins 161,000 entrance 160,796 graduate 160,404 FSA 158,629 servicer 157,562 direct 156,512 undergraduate 155,543 SSA 154,112 interest 153,577 plus 152,894	entrance counseling	213,145
grants 187,921 subsidized 179,933 counseling 175,415 master promissory note 168,581 pell 162,413 unsubsidized 161,570 perkins 161,000 entrance 160,796 graduate 160,404 FSA 158,629 servicer 157,562 direct 156,512 undergraduate 155,543 SSA 154,112 interest 153,577 plus 152,894	exit	212,417
subsidized 179,933 counseling 175,415 master promissory note 168,581 pell 162,413 unsubsidized 161,570 perkins 161,000 entrance 160,796 graduate 160,404 FSA 158,629 servicer 157,562 direct 156,512 undergraduate 155,543 SSA 154,112 interest 153,577 plus 152,894	fafsa	199,037
counseling 175,415 master promissory note 168,581 pell 162,413 unsubsidized 161,570 perkins 161,000 entrance 160,796 graduate 160,404 FSA 158,629 servicer 157,562 direct 156,512 undergraduate 155,543 SSA 154,112 interest 153,577 plus 152,894	grants	187,921
master promissory note 168,581 pell 162,413 unsubsidized 161,570 perkins 161,000 entrance 160,796 graduate 160,404 FSA 158,629 servicer 157,562 direct 156,512 undergraduate 155,543 SSA 154,112 interest 153,577 plus 152,894	subsidized	179,933
pell 162,413 unsubsidized 161,570 perkins 161,000 entrance 160,796 graduate 160,404 FSA 158,629 servicer 157,562 direct 156,512 undergraduate 155,543 SSA 154,112 interest 153,577 plus 152,894	counseling	175,415
unsubsidized 161,570 perkins 161,000 entrance 160,796 graduate 160,404 FSA 158,629 servicer 157,562 direct 156,512 undergraduate 155,543 SSA 154,112 interest 153,577 plus 152,894	master promissory note	168,581
perkins 161,000 entrance 160,796 graduate 160,404 FSA 158,629 servicer 157,562 direct 156,512 undergraduate 155,543 SSA 154,112 interest 153,577 plus 152,894	pell	162,413
entrance 160,796 graduate 160,404 FSA 158,629 servicer 157,562 direct 156,512 undergraduate 155,543 SSA 154,112 interest 153,577 plus 152,894	unsubsidized	161,570
graduate 160,404 FSA 158,629 servicer 157,562 direct 156,512 undergraduate 155,543 SSA 154,112 interest 153,577 plus 152,894	perkins	161,000
FSA 158,629 servicer 157,562 direct 156,512 undergraduate 155,543 SSA 154,112 interest 153,577 plus 152,894	entrance	160,796
servicer 157,562 direct 156,512 undergraduate 155,543 SSA 154,112 interest 153,577 plus 152,894	graduate	160,404
direct 156,512 undergraduate 155,543 SSA 154,112 interest 153,577 plus 152,894	FSA	158,629
undergraduate 155,543 SSA 154,112 interest 153,577 plus 152,894	servicer	157,562
SSA 154,112 interest 153,577 plus 152,894	direct	156,512
interest 153,577 plus 152,894	undergraduate	155,543
plus 152,894	SSA	154,112
·	interest	153,577
teach 152,236	plus	152,894
	teach	152,236





Immigration

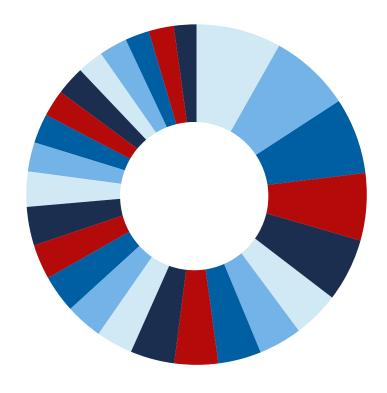
15.4 million searches

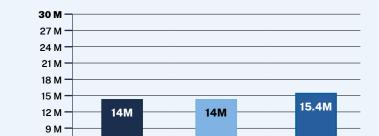
Immigration-related searches were about 1.4 million more in 2021 compared to 2020. Searchers' particular needs remained consistent. People have more detailed information about what they need for immigration compared to other topics. They looked for specific immigration forms.

Top 5 sites

- 1. USCIS.gov 75%
- 2. CBP.gov 14%
- 3. State.gov 1.3%
- 4. USEmbassy.gov Mexico 1%
- 5. USCIS.gov in Spanish 1%

Search Term	Count
daca	262,063
processing times	246,477
i-130	230,426
i-864	205,535
i-485	191,124
n-400	140,882
daca renewal 2021 forms	132,689
visa	130,777
green card	130,471
i765	127,000
n400	116,777
i-131	114,668
TPS	114,342
i130	111,158
i-751	108,856
esta	108,608
i-94	90,210
i485	87,318
global entry	86,172
g-28	84,494
renew permanent resident card	83,605
i-821d	83,324
i90	75,798
i864	75,447
485	68,611





2020

2021

Annual Comparison (Numbers in Millions)

6 M 3 M

2019

Space

13.7 million searches

Outer space fascinates many people, and every year people search topics related to space. In 2021, NASA offered another unique opportunity: people could send their names to Mars.

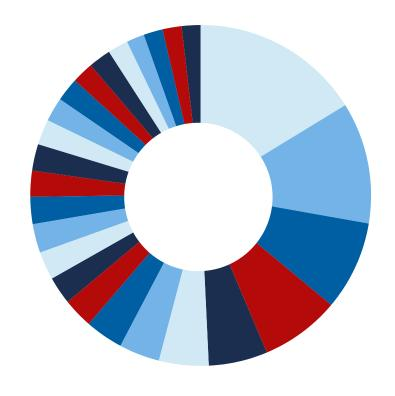
Public excitement over this possibility generated 10% of all space-related searches this year within a single weekend in late March

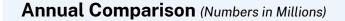
Top 5 sites

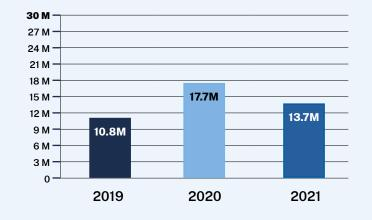
- 1. NASA.gov 98.5%
- 2. All other sites less than 1%

Top 25 Searches in 2021

Search Term	Count
mars	591,424
send your name to mars	430,371
mars 2020 rover	311,601
pluto	270,656
moon	205,954
earth	175,811
saturn	137,452
jupiter	133,795
send your name	103,643
sun	101,310
send	99,721
send your name to mars 2026	96,082
name	94,402
hubble	93,334
venus	92,277
perseverance	90,352
2026	83,476
mercury	82,680
galaxy	78,345
ISS	73,215
games	70,901
black hole	66,403
space	66,311
solar system	65,044
apollo 11	64,788







Health

10.7 million searches

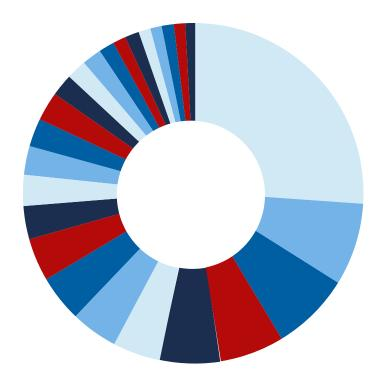
Health-related searches are high every year. In a normal year, searches cover disease and wellness, health insurance, and caring for self and others.

Perhaps unsurprisingly, health-related searches more than doubled in 2020 and remained at that level in 2021. Similarly, most searches remain related to COVID-19, with a new focus on vaccines and testing in 2021.

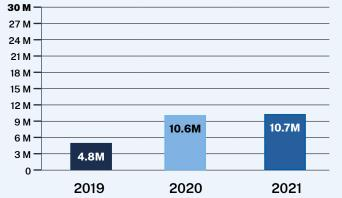
Top 5 sites

- 1. NIH.gov 28%
- 2. FDA.gov 11%
- 3. NICHD.NIH.gov 4%
- 4. VA.gov 4%
- 5. OSHA.gov 3.7%

Search Term	Count
covid	535,425
coronavirus	163,376
covid vaccine	153,321
vaccine	125,412
covid-19	115,615
covid 19	95,015
health topics	90,332
ivermectin	89,552
health	82,024
covid testing	66,479
covid test	58,157
diabetes	57,462
mental health	54,999
water	54,429
cancer	43,179
table 2e	41,671
mask	35,459
masks	31,419
covid 19 vaccine	26,194
vaccines	24,866
depression	23,776
vaccination	23,103
ivermectin covid19	22,643
hand sanitizer	22,018
covid-19 vaccine	19,143







Forms

10.4 million searches

Every year, forms place high on the search terms list. People look for forms so they can complete their transactions, receive benefits, and get information. Searches for forms were down by about 17% in 2021 as compared to 2020, but the types of needs remained consistent.

The forms people searched for most frequently by name were

- i-765 (Non-Resident Employment Authorization),
- i-130 (Petition for Alien Relative), and
- **DD 214** (Certificate of Release or Discharge from Active Duty).

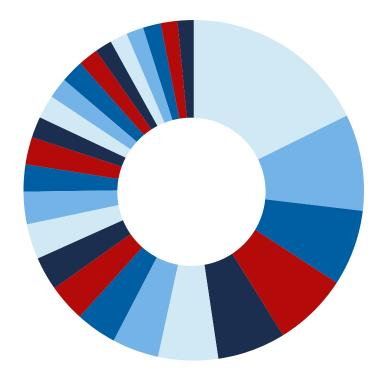
Interestingly, "bankruptcy forms," which ranked third last year, was the fifth most common form searched for this year. However, the total number of searches for "bankruptcy forms" was up by more than 50%.

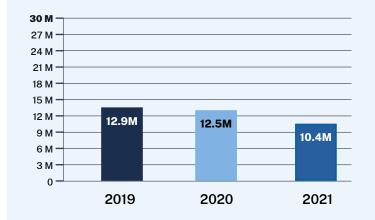
As happens every year, many people don't know what form they need when they come to a government website: nearly 20% of people just searched for "forms" or "form." We've noted this confusion at all levels of government. Improving application processes was a key point in the recent executive order on customer experience.

Top 5 sites

- 1. SSA.gov 23.5%
- 2. USCIS.gov 20%
- 3. StudentAid.gov 15%
- 4. VA.gov 5.2%
- 5. USCourts.gov 2.5%

forms 614,552 i-765 310,983 i-130 247,267 dd214 242,784 bankruptcy forms 220,338 i-485 199,006 i-90 150,805 daca renewal 2021 forms 132,689 application 123,834 ss5 form application pdf 109,897 765 108,500 ss5 form application download 105,730 ss5 form 97,793 print my 1098 e form for my taxes 82,601 ss-5 form 74,418 485 74,002 i-765 form 70,876 ss5 form application 69,424 social security card application 65,906 i765 57,811 form 57,422 disability application 57,364 i-131 53,544 i-751 52,565	Search Term	Count
i-130 247,267 dd214 242,784 bankruptcy forms 220,338 i-485 199,006 i-90 150,805 daca renewal 2021 forms 132,689 application 123,834 ss5 form application pdf 109,897 765 108,500 ss5 form application download 105,730 ss5 form 97,793 print my 1098 e form for my taxes 82,601 ss-5 form 74,418 485 74,002 i-765 form 70,876 ss5 form application 69,424 social security card application 65,906 i765 57,811 form 57,422 disability application 57,364 130 55,546 i-131 53,544	forms	614,552
dd214 242,784 bankruptcy forms 220,338 i-485 199,006 i-90 150,805 daca renewal 2021 forms 132,689 application 123,834 ss5 form application pdf 109,897 765 108,500 ss5 form application download 105,730 ss5 form 97,793 print my 1098 e form for my taxes 82,601 ss-5 form 74,418 485 74,002 i-765 form 70,876 ss5 form application 69,424 social security card application 65,906 i765 57,811 form 57,422 disability application 57,364 i-131 53,544	i-765	310,983
bankruptcy forms i-485 i-90 i-90 i50,805 daca renewal 2021 forms application ss5 form application pdf 109,897 765 108,500 ss5 form application download ss5 form 97,793 print my 1098 e form for my taxes ss-5 form 74,418 485 74,002 i-765 form 70,876 ss5 form application 65,906 i765 57,811 form 57,422 disability application 55,546 i-131 53,544	i-130	247,267
i-485 i-90 150,805 daca renewal 2021 forms 132,689 application 123,834 ss5 form application pdf 109,897 765 108,500 ss5 form application download 105,730 ss5 form 97,793 print my 1098 e form for my taxes 82,601 ss-5 form 74,418 485 74,002 i-765 form 70,876 ss5 form application 69,424 social security card application 65,906 i765 57,811 form 57,364 130 55,546 i-131	dd214	242,784
i-90 150,805 daca renewal 2021 forms 132,689 application 123,834 ss5 form application pdf 109,897 765 108,500 ss5 form application download 105,730 ss5 form 97,793 print my 1098 e form for my taxes 82,601 ss-5 form 74,418 485 74,002 i-765 form 70,876 ss5 form application 69,424 social security card application 65,906 i765 57,811 form 57,422 disability application 57,364 130 55,546 i-131 53,544	bankruptcy forms	220,338
daca renewal 2021 forms 132,689 application 123,834 ss5 form application pdf 109,897 765 108,500 ss5 form application download 105,730 ss5 form 97,793 print my 1098 e form for my taxes 82,601 ss-5 form 74,418 485 74,002 i-765 form 70,876 ss5 form application 69,424 social security card application 65,906 i765 57,811 form 57,364 130 55,546 i-131 53,544	i-485	199,006
application 123,834 ss5 form application pdf 109,897 765 108,500 ss5 form application download 105,730 ss5 form 97,793 print my 1098 e form for my taxes 82,601 ss-5 form 74,418 485 74,002 i-765 form 70,876 ss5 form application 69,424 social security card application 65,906 i765 57,811 form 57,364 130 55,546 i-131 53,544	i-90	150,805
ss5 form application pdf 109,897 765 108,500 ss5 form application download 105,730 ss5 form 97,793 print my 1098 e form for my taxes 82,601 ss-5 form 74,418 485 74,002 i-765 form 70,876 ss5 form application 69,424 social security card application 65,906 i765 57,811 form 57,364 130 55,546 i-131 53,544	daca renewal 2021 forms	132,689
765 108,500 ss5 form application download 105,730 ss5 form 97,793 print my 1098 e form for my taxes 82,601 ss-5 form 74,418 485 74,002 i-765 form 70,876 ss5 form application 69,424 social security card application 65,906 i765 57,811 form 57,364 130 55,546 i-131 53,544	application	123,834
ss5 form application download 105,730 ss5 form 97,793 print my 1098 e form for my taxes 82,601 ss-5 form 74,418 485 74,002 i-765 form 70,876 ss5 form application 69,424 social security card application 65,906 i765 57,811 form 57,422 disability application 57,364 130 55,546 i-131 53,544	ss5 form application pdf	109,897
ss5 form 97,793 print my 1098 e form for my taxes 82,601 ss-5 form 74,418 485 74,002 i-765 form 70,876 ss5 form application 69,424 social security card application 65,906 i765 57,811 form 57,422 disability application 57,364 130 55,546 i-131 53,544	765	108,500
print my 1098 e form for my taxes 82,601 ss-5 form 74,418 485 74,002 i-765 form 70,876 ss5 form application 69,424 social security card application 65,906 i765 57,811 form 57,422 disability application 57,364 130 55,546 i-131 53,544	ss5 form application download	105,730
ss-5 form 74,418 485 74,002 i-765 form 70,876 ss5 form application 69,424 social security card application 65,906 i765 57,811 form 57,422 disability application 57,364 130 55,546 i-131 53,544	ss5 form	97,793
485 74,002 i-765 form 70,876 ss5 form application 69,424 social security card application 65,906 i765 57,811 form 57,422 disability application 57,364 130 55,546 i-131 53,544	print my 1098 e form for my taxes	82,601
i-765 form 70,876 ss5 form application 69,424 social security card application 65,906 i765 57,811 form 57,422 disability application 57,364 130 55,546 i-131 53,544	ss-5 form	74,418
ss5 form application 69,424 social security card application 65,906 i765 57,811 form 57,422 disability application 57,364 130 55,546 i-131 53,544	485	74,002
social security card application 65,906 i765 57,811 form 57,422 disability application 57,364 130 55,546 i-131 53,544	i-765 form	70,876
i76557,811form57,422disability application57,36413055,546i-13153,544	ss5 form application	69,424
form 57,422 disability application 57,364 130 55,546 i-131 53,544	social security card application	65,906
disability application 57,364 130 55,546 i-131 53,544	i765	57,811
130 55,546 i-131 53,544	form	57,422
i-131 53,544	disability application	57,364
·	130	55,546
i-751 52,565	i-131	53,544
	i-751	52,565





COVID-19

7.7 million searches

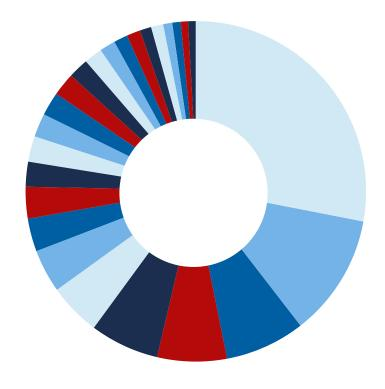
COVID-19 continued to weigh heavily in 2021. Pandemic-related searches overall, from medical concerns to the economic impacts, were about two thirds as high as 2020. Searches for health topics and most economic topics were down considerably, while benefits-related searches were consistent with last year.

Find more details on benefits searches on <u>page 4</u> and health search details on <u>page 9</u>. A full picture of COVID-19 related searches is not available, because some relevant agencies use other search solutions.

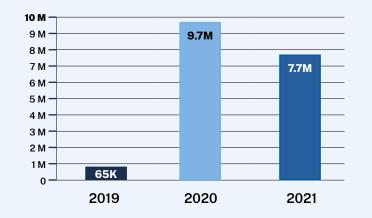
Top 5 sites

- 1. FDA.gov 18%
- 2. OSHA.gov 5.6%
- 3. VA.gov 5.5%
- 4. NIH.gov 4.5%
- 5. SSA.gov 3.7%

Search Term	Count
covid	353,261
coronavirus	146,744
covid vaccine	96,032
vaccine	82,173
covid-19	82,151
covid 19	62,159
unemployment	49,297
covid testing	41,698
covid test	37,850
cares act	31,426
food	29,865
stimulus	28,960
stimulus check	28,833
stimulus check 2021	27,473
snap	24,191
rental assistance	21,613
urgent care	19,765
vaccines	17,010
mask	16,782
masks	14,194
covid 19 vaccine	13,730
ivermectin covid19	10,982
vaccine mandate	10,737
covid booster	8,693
ivermectin covid	8,477



Annual Comparison



Jobs

4.9 million searches

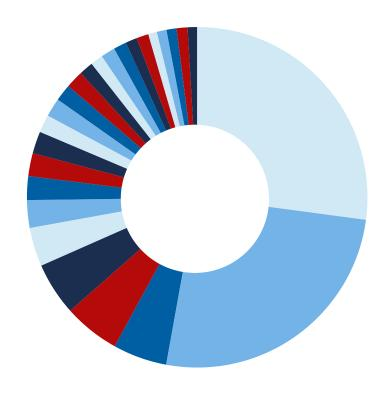
Jobs are a consistent theme across government searches. While USAJOBS is the central application portal for the jobs themselves, many job seekers start at the agency they're interested in working for.

Search.gov provides postings directly from USAJOBS on the agency search results page. While searches for jobs increased in 2020, 2021 returned to levels more consistent with 2019.

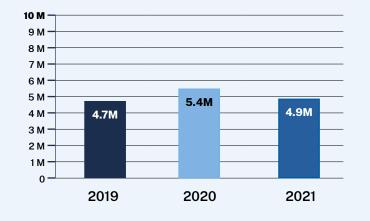
Top 5 sites

- 1. GoArmy.gov 24.5%
- 2. Army.mil 8.4%
- 3. SSA.gov 7.8%
- 4. DOL.gov 5%
- 5. StudentAid.gov 5%

Search Term	Count
careers	459,834
jobs	441,761
employment	89,283
career	88,216
job	88,135
internship	65,940
work study	42,294
interships	38,752
work permit	37,534
pslf employment certification form	35,876
employment verification	30,338
employment certification form	29,187
ticket to work	27,975
asvab	25,809
working while disabled	25,301
infantry	22,597
employment authorization	20,101
military police	19,691
ranger	18,526
68w	18,422
11b	17,279
work history	16,737
permiso de trabajo	15,809
federal work study	15,742
employment history	14,970







Login to Systems

3.5 million searches

People interact with the government to get services and benefits. To receive services or benefits, a person needs to register with the relevant agency and use that agency's application system.

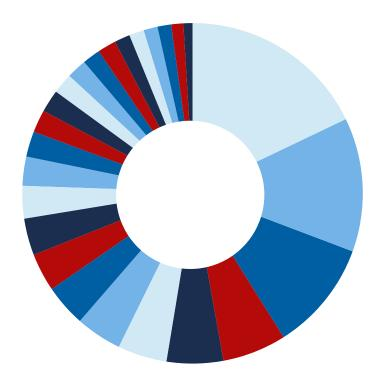
These searches show the public searching for the login screen, or for the name of the system they want to log into.

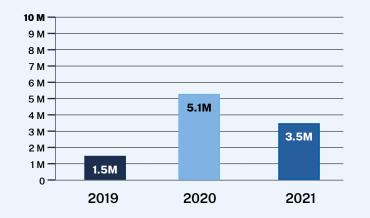
Searches related to logging in had increased 340% between 2019 and 2020. While these types of searches in 2021 were only two thirds the 2020 level, they are still double what they were in 2019.

Top 5 sites

- 1. StudentAid.gov 46%
- 2. SSA.gov 11%
- 3. Login.gov 4%
- 4. HUD.gov 3.4%
- 5. CBP.gov 2.4%

Search Term	Count
login	285,386
log in	200,110
account number	164,972
sign in	95,254
EIV	83,941
student loan account number	72,760
forgot password	69,742
search defense finance and account service (dfas)	62,470
my social security account	56,550
my account	54,740
reset password	48,191
change password	44,123
password	37,446
account	34,918
loan account number	33,270
forgot username and password	31,331
create account	29,033
create an account	27,270
password reset	26,758
sign up	24,675
EIV login	22,787
log out	21,841
sign up for medicare	20,406
forgot parent fsa user id password	18,002
sign out	14,448





Find Offices

2.2 million searches

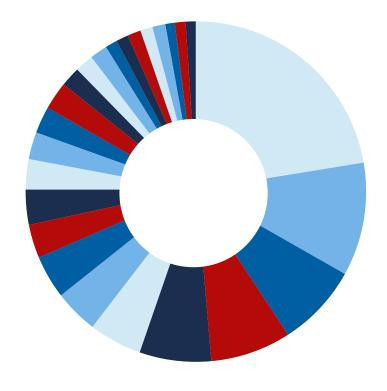
Since many government agencies continued working remotely in 2021, searches related to finding office locations remained low, as in 2020. Overall, these types of searches are half the level of 2019.

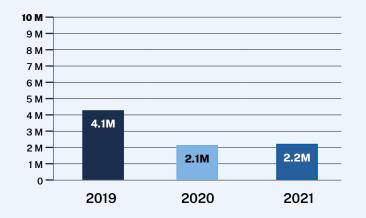
Top 5 sites

- 1. SSA.gov 41.4%
- 2. Army.mil 11%
- 3. USCIS.gov 4.7%
- 4. VA.gov 2.6%
- 5. USEmbassy.gov Mexico 2.1%

Top 25 Searches in 2021

Search Term	Count
appointments at local office	248,218
locations	117,725
local office	85,943
make an appointment at a local office	85,361
office locator	74,703
citas	57,591
local social security office	45,380
location	43,618
schedule an appointment	37,428
cita	37,422
office locations	30,318
locator	29,679
offices	28,546
office	28,018
local offices	21,228
field office	18,777
social security office near me	18,287
officer	13,803
office near me	13,436
social security offices	13,373
office hours	13,359
appointment at local office	12,242
find an office	11,305
social security office	10,822
field offices	10,695





Weather and Climate

2 million searches

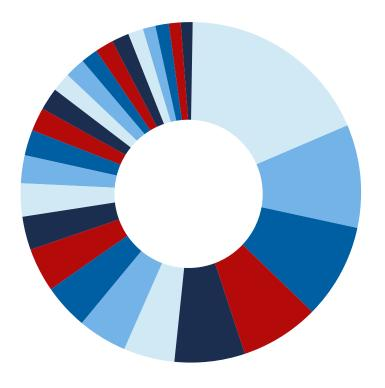
Weather affects everyone, and is a top search topic every year. However, searches in 2021 were 16% lower than last year, which was 4% lower than the year before.

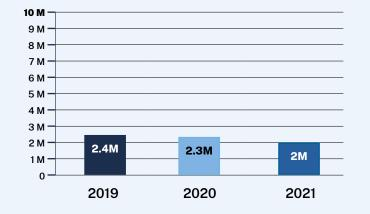
Since some agencies use different search solutions, we can't offer a full picture of weather and climaterelated searches.

Top 5 sites

- 1. NOAA.gov 27%
- 2. Weather.gov 12%
- 3. FEMA.gov 10.4%
- 4. NASA.gov 9.4%
- 5. NPS.gov 4%

Search Term	Count
hurricane center	128,232
hurricane	67,400
weather	62,797
climate change	52,201
weather forecast	45,972
fire	34,536
forecast	32,361
tornado	28,878
hurricanes	28,772
climate	21,923
local weather	21,575
flood map	18,058
hurricane ida	16,532
global warming	16,112
drought	14,133
tornadoes	12,984
flood	12,951
hurricane elsa	11,664
flood maps	11,531
national hurricane center	11,139
solar storm	10,258
hurricane katrina	8,892
tornadoes	8,440
flood zone	7,369
floods	6,757





Update Personal Data

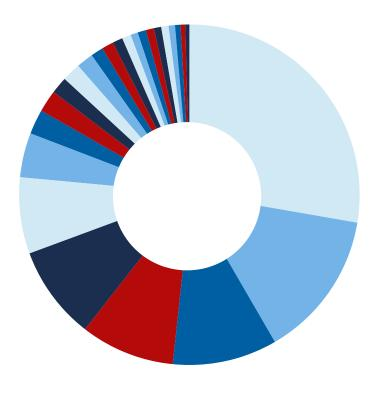
1.6 million searches

Every year, people need to update their personal data. We move, change our names, get new phone numbers, new email addresses, and change banks. Searches relating to this topic were on par with 2020 and still about 30% higher than a typical year.

Top 5 sites

- 1. SSA.gov 60%
- 2. USCIS.gov 10%
- 3. StudentAid.gov 6.6%
- 4. Login.gov 4%
- 5. MyHealth.VA.gov 3.4%

Search Term	Count
name change	473,216
change of address	243,647
name change after marriage	169,797
change address	154,634
address change	151,126
change name	125,442
change of address online	71,151
change last name	39,315
name change on social security card	35,372
name change form	29,575
marriage name change	29,123
name change after divorce	27,365
update address	21,644
change of name	16,937
last name change	16,518
change my address	15,560
change mailing address	13,269
change of address form	12,798
change my name	12,281
change of status	11,769
new social security number	11,661
change phone number	10,327
change name on social security card	8,454
name change application	7,846
changing name	7,625





Case Status

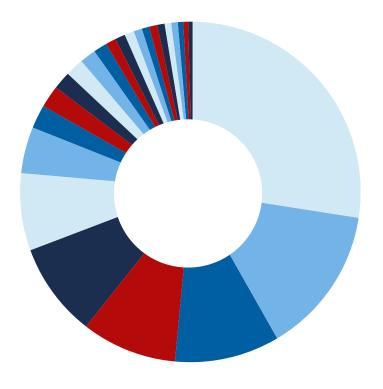
1.5 million searches

Closely related to benefits and immigration searches, people need to get up-to-date status information about where they are in an approval process for benefits, citizenship and residency, loans, etc. Searches for this topic area in 2021 were consistent with previous years.

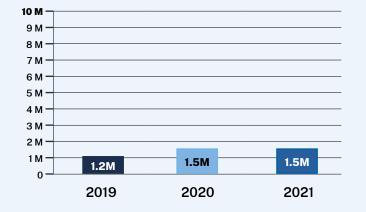
Top 5 sites

- 1. USCIS.gov 43.4%
- 2. SSA.gov 10.7%
- 3. StudentAid.gov 10%
- 4. VA.gov 3.9%
- 5. FEMA.gov 3%

Search Term Count case status check online 315,426 173,600 case status 142.756 check status of my case 130,997 status 116.688 status of my case 73,439 check status application status 46.747 claim status 34,555 check case status 28,580 27,180 my case status adjustment of status 20,297 17,056 check your claim status 13,807 status of application change of status 11,908 10,823 dependency status passport status 10,591 visa status 9.413 check my status 8,805 status check 7.874 update citizenship status 6,510 6,424 loan status check claim status 6.051 5,705 case status online 5.652 online case status 5,454 change status







Make Appointments

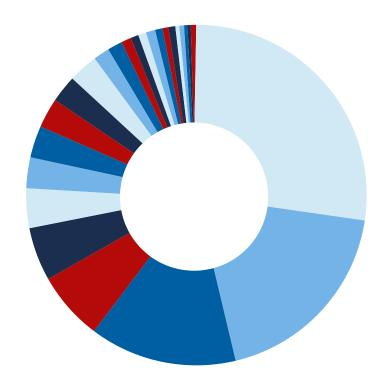
1.4 million searches

People often must interact with the government, sometimes in person. Reasons for interviews include student loans, exit/onboarding, citizenship, or general appointments. While people didn't need to find physical offices as much in 2020 or 2021, they still needed to make appointments to talk to government officials. Searches in this area were up by about 8% as compared to the previous year.

Top 5 sites

- 1. SSA.gov 40%
- 2. USCIS.gov 10.4%
- 3. MyHealth.VA.gov -9.7%
- 4. StudentAid.gov 5%
- 5. VA.gov 2.8%

Search Term	Count
appointment	358,687
appointments at local office	248,218
appointments	181,863
make an appointment at a local office	85,361
make an appointment	68,377
make appointment	48,256
schedule appointment	39,804
interview	38,354
schedule an appointment	37,428
infopass make appointment	36,859
exit interview	34,740
visa appointment	19,596
infopass	18,103
appointment at local office	12,429
interview waiver	10,796
how to make an appointment	10,691
entrance interview	10,436
cancel appointment	9,519
biometrics appointment	7,760
schedule interview	6,983
visa interview	6,759
reschedule appointment	5,117
make a appointment	4,822
book appointment	4,653
interview appointment	4,605







Infrastructure

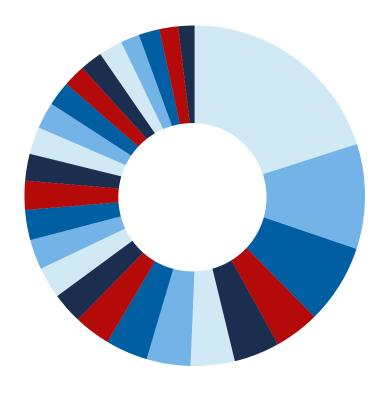
1.2 million searches

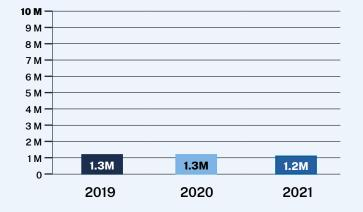
Repairing and improving the nation's infrastructure is a core goal of the Biden-Harris Administration. We have not been tracking infrastructure in previous annual reviews, but taken together, topics like energy, roads, and communications lines earn a spot among the top topics for the year.

Top 5 sites

- 1. EIA.DOE.gov 12%
- 2. SEC.gov 10.3%
- 3. OSHA.gov 6.6%
- 4. NPS.gov 6%
- 5. NASA.gov 4%

Search Term Count transportation 27,189 oil 13,539 electrical 10,138 electricity 5,965 5.767 pipeline 5,746 high tunnel electric and vehicle 5,618 crude oil 5,463 railroad 4,474 4,063 utilities electric vehicles 4,050 electric vehicle 3,841 critical infrastructure 3,837 3,677 infrastructure broadband 3,500 drill 3,474 3,293 electric electrical safety 3,165 road conditions 2.943 electrical fatality 2,857 going to the sun road 2,775 2.747 bridge road test 2,479 2.469 utility allowance road closures 2,176





Lost Card

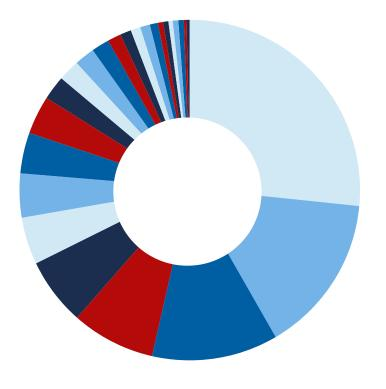
1.1 million searches

If you've ever lost an ID, birth certificate, or social security card, you are not alone. Searches to get a replacement card are high every year. People lost things slightly less often in 2021 as compared to 2020.

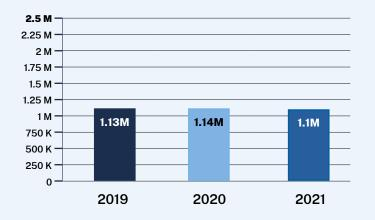
Top 5 sites

- 1. SSA.gov 70%
- 2. USCIS.gov 15.3%
- 3. Login.gov 7.5%
- 4. USA.gov 1.4%
- 5. CBP.gov 1%

Search Term	Count
replacement social security card	340,608
social security card replacement	192,396
i-90	151,215
replacement card	99,851
i90	81,750
new social security card	57,023
lost social security card	51,124
replacement card for child	50,665
replace social security card	47,065
card replacement	29,154
new card	26,174
lost card	24,712
i 90	21,763
lost green card	16,990
replace card	12,588
lost passport	12,065
replacement medicare card	11,545
lost id	9,750
replacement card application	6,378
stolen social security card	6,322
replace medicare card	6,268
replacement ss card	6,066
social security replacement card	5,322
lost medicare card	4,882
replace green card	4,780







Trusted Traveler

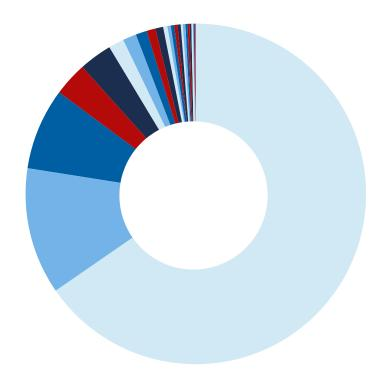
257 thousand searches

The Trusted Traveler Programs allow members to use expedited lanes at U.S. airports and when crossing international borders. Searches related to the Trusted Traveler Programs in 2021 were 85% higher than 2020 but only 20% of 2019 levels.

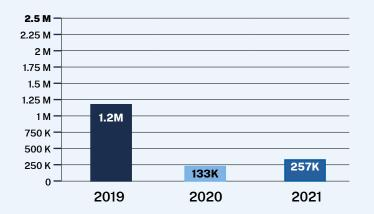
Top 5 sites

- 1. CBP.gov 40.5%
- 2. Login.gov 25.5%
- 3. TSA.gov 11.9%
- 4. DHS.gov 11.8%
- 5. GSA.gov 2.2%

Search Term	Count
global entry	233,314
sentri	43,469
nexus	27,154
trusted traveler	11,800
TTP	11,104
sentry	5,786
TTP account	4,000
nexus renewal	3,952
renew nexus	2,922
sentri application	2,517
nexus letter	1,417
sentri renewal	1,337
nexus application	1,200
renew sentri	929
renew nexus card	889
sentri pass	852
nexus card	845
global pass	648
activate nexus card	514
apply for sentri	505
TTP login	478
renew TTP	444
nexus interview	393
sentri card	387
nexus application status	364



Annual Comparison



Unemployment Benefits

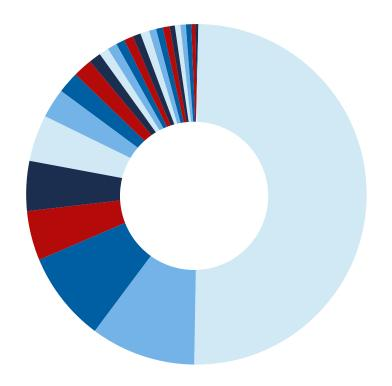
214 thousand searches

A historic number of people lost their jobs in 2020 due to COVID-19. Unemployment benefits were critical that year and continued to be important in 2021. Because of this, searches related to unemployment benefits stand out from the broader category of Benefits (see page 4). While unemployment-related searches in 2021 decreased about 65% from 2020, they were still 80% higher than 2019 levels.

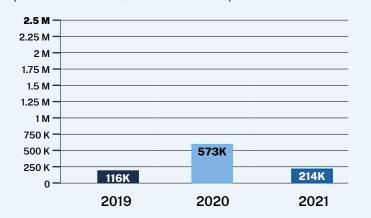
Top 5 sites

- 1. DOL.gov 27.5%
- 2. VA.gov 10.7%
- 3. SSA.gov 9%
- 4. USA.gov 8.6%
- 5. Census.gov 5%

Search Term Count unemployment 76,202 unemployability 14,587 12.722 unemployment fraud unemployment benefits 7,047 7.015 individual unemplovability unemployment rate 6.791 4,025 unemployment insurance unemployment compensation 3.021 unemployed 2,956 unemployable 1,612 apply for unemployment 1,443 unemployement (sic) 1.357 pandemic unemployment 1,279 disability and unemployment 1,256 file for unemployment 1,256 unemployment insurance fraud 1,117 unemployment claims 1.047 pandemic unemployment 1,013 assistance 934 unemployment income 787 unemployment claim file unemployment 781 report unemployment fraud 749 unemployment rates 747 unemployment application 579 unemployment insurance weekly 493 claims report







Bot or Not?

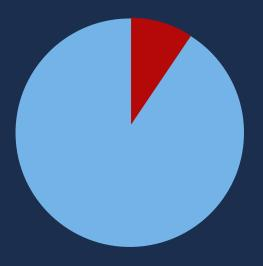
Agencies are working harder than ever to protect their online systems that provide services and other critical public functions. Every year it becomes more important to distinguish between real people acting in good faith, and bots and/or bad actors making similar types of requests.

In response to recent <u>cybersecurity</u> and <u>customer</u> <u>experience</u> executive orders, we have worked to detect whether searches were run by people or by bots.

Separating the data in this way lets us see more clearly what people need and how they try to find it.

We now estimate that 15-20% of the searches run against our system are from bots. We've removed this bot traffic from the numbers in this report. As a result, our system use looks significantly lower than last year's report. Bot traffic in 2021 was up over 50% from 2020.





2020 TOTAL SEARCHES:

338.7 million

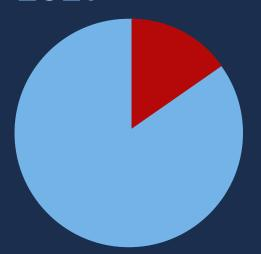
SEARCHES RUN BY BOTS:

32.4 million | 9.5%

SEARCHES RUN BY PEOPLE:

306.5 million | 90.5%

2021



2021 TOTAL SEARCHES:

338.2 million

SEARCHES RUN BY BOTS:

51.7 million (15.3%)

SEARCHES RUN BY PEOPLE:

286.5 million (84.7%)



Search.gov is a product of GSA's Federal Acquisition Service (FAS) Technology Transformation Services.

> search@support.digitalgov.gov tts-info@gsa.gov